



Brierdene

BACKWORTH

Welcome to your new home





Brierdene is a desirable new development in Backworth where the benefits of a semi rural location - only a stones throw from the coast - combine with incredibly convenient links to Newcastle and the North East

Story Homes is proud to present Brierdene; an aspirational collection of high specification homes created exclusively for you. Brierdene, like every Story Homes development, is designed to exceed the expectations of today's homebuyers in terms of location, build quality and internal specification with many extras included as standard.





Brierdene features an exclusive collection of sought after homes, up to 1,905 sq ft in size. All are beautifully finished in a mix of stone, brick and render, to give each home its individual personality, while blending perfectly into the local area.

A Story Home is designed to offer maximum space and light, with individually designed kitchens and contemporary bathrooms that perfectly mix style with quality and durability.



BY METRO _____

TOWARDS THE CITY:

Jesmon 14 Mins

> Newcastle Haymarket 17 Mins

Central Station 21 Mins

TOWARDS THE COAST:

Whitley Bay 8 Mins

Cullercoa 10 Mins

> Tynemouth 12 Mins

BY ROAD

Newcastle City Centre 8 Miles

Tyne Tunne 6 Miles

Coast 4 Miles

The very best of town and country living



















So much to enjoy

Head into Newcastle for superb shopping, entertainment and restaurants - or just stay where you are to enjoy the excellent facilities right on your doorstep. These include the Silverlink Retail Park offering top high street names, Odeon Cinema and some superb places to eat - the Pavilion gastropub is just on the doorstep.

To enjoy the great outdoors, meander along to the Coast where you can experience some of the UK's most beautiful scenery.









First class education

Brierdeneisideallylocated for growing families, offering a superb range of schools for children of all ages. You will find a number of excellent primary schools close by, many with outstanding Ofsted ratings, as well as renowned secondary schools. The development also has a new school being built on site, which is due to open this year.

As for higher education options, these are excellent too; nearby Newcastle University is in the top 1% of Universities in the world and offers an excellent range of courses.
















Each and every home at Brierdene has been designed and engineered with today's modern lifestyle in mind, combining a prestige specification with a carefully considered layout so that your new home is perfect for the way you want to live your life.

Homes here boast the highest levels of specification combining leading manufacturers including AEG and Electrolux appliances, Porcelanosa tiles and Kelly Hoppen brassware and, as you'd expect from a Story Home, they are built to our award winning standards.





Superb kitchens

Our partnership with Nixon Kitchens allows you to choose from a range of beautifully designed kitchens and cabinets in a variety of finishes and matched with quality worktops and upstands. Whether you prefer a traditional or a contemporary look, these kitchens epitomise the highest standards and are selected as much for their style as for their longevity.

Incorporated in the kitchen are a range of AEG and Electrolux integrated stainless steel appliances, including built-in double oven, 5-burner gas hob, chimney hood, microwave, dishwasher, fridge/freezer and washing machine or washer/dryer*.

And for that finishing touch, which makes a real difference to our superior homes, add in some mood lighting.

*The specification relates to the majority of plots and is dependent on housetype design. Please check individual plot specification with the Sales Executive, or see specification guide.



A high specification as standard

Our luxurious family bathrooms and en-suites are finished with superb detail: spacious walkin showers with ceiling-mounted shower heads and stylish taps from renowned designer, Kelly Hoppen, and elegant pristine white sanitaryware from Crosswater. Stylish vanity units with elegant surface mounted wash basins offer ample storage, and are complemented with a range of Porcelanosa tiling for a beautiful finish.

The interior of your beautiful home is finished in a crisp white and perfectly offsets the oak banister rails. On a practical level there are plenty of TV and phone sockets and PIR sensor lights too.

Our homes radiate light and space, further enhanced by stylish bi-fold doors, bringing the outdoors in and creating a seemless link to your paved patio and turfed gardens.








Also included:

- Loft light and electrical socket
- Burglar alarm
- Ample electrical sockets
- External PIR sensor lights
- Large, block paved driveway









For the fifth year running Story Homes has secured a top '5 Star' rating in the house building industry's annual customer satisfaction survey. The score is the highest possible result, with Story Homes scoring higher than many of our competitors. A 5 Star rating is judged upon results from our customers. The results confirmed that our buyers are satisfied with the overall quality of their home and would recommend Story Homes to a friend.

Customer satisfaction has always been a key strength for us and we regularly receive fantastic feedback from our customers which we review and use to help us make continuous improvements to our homes and our after sales service. We are proud that this has been recognised by the national house building industry and highlights that we continue to offer our customers the highest level of customer service.

In a separate independent customer survey by 'In-house', Story Homes attracted both an outstanding and a gold award for customer satisfaction, revealing that 97% of our buyers would recommend us to a friend.

96% of our buyers would recommend us to a friend







The Consumer Code for Home Builders was developed by the home-building industry and introduced in April 2010 to make the home buying process fairer and more transparent for purchasers.

The Code is designed to help you understand what levels of service to expect from Story Homes, and to feel fully informed about your purchase and know your consumer rights before and after you move in.

Find out more at www.consumercode.co.uk

The benefits of a new home include lower running costs:

- 'A' rated kitchen appliances
- 4/2.6 litre dual flush toilets
- 100% of homes fitted with energy efficient lighting.

We create sustainable communities ensuring:

- Close proximity to essential amenities including schools, parks and shops
 - Good access to public transport
 - Streets that are pedestrian, cyclist and car friendly
 - Safe public spaces and pedestrian routes.



*A 4-bed detached Victorian house with some modern improvements has average yearly energy costs of £2,460. Whereas, the equivalent new build home that has been built to 2013 Building Regulations could have average yearly energy costs of £1,050, saving £1,410 per annum. SOURCE: new-homes.co.uk



Since 1987 Story Homes has been run as a sustainable business and as a company we are committed to reducing energy, water and waste in the homes we build, on our construction sites and in our offices; green living and sustainable developments are always high on our agenda.

As well as being sustainable, our homes will save you money and you'll be helping the environment as a new build property is greener and more economical to run than an older property as it uses less energy and produces significantly lower CO² emissions.

Each home at Brierdene is installed with a smart meter, allowing you to analyse your energy consumption. Together with efficient water use appliances, thermally efficient building materials and an air tight design, the overall energy demands of our houses are reduced - in fact a new home could save you up to £1,410 per year.*

We recycle over 94% of waste generated on site and we've planted hundreds of trees - as well as safeguarding hundreds of others too.





Brierdene boasts a diverse range of layouts and designs to choose from. All homes come with a high specification as standard, thus ensuring that there is plenty to suit individual tastes and requirements.

Development layout

Story Homes reserve the right to amend and update the specification or layout without prior notification. The dimensions given are approximate only (measured to the widest part) and we cannot be held responsible if sizes vary from those indicated. External finishes may vary from those shown and should be verified with Sales Executive on site. Images shown are representative of Story Homes'

Key to house types



The Mayfair 5 Bedroom Detached House

Large Integral Garage



The Salisbury

4 Bedroom Detached House Integral Double Garage



The Winchester

4 Bedroom Detached House Detached Double Garage



The Balmoral

4 Bedroom Detached House Integral Single Garage



The Taunton

4 Bedroom Detached House Integral Single Garage



The Harrogate

4 Bedroom Detached House Detached Single or Double Garage



The Arundel

4 Bedroom Detached House Detached Single or Double Garage



The Warwick

4 Bedroom Detached House Integral Single Garage



The Boston

4 Bedroom Detached House Integral Single Garage



The Durham

4 Bedroom Detached House Integral Single Garage



The Greenwich

4 Bedroom Detached House Integral Single Garage



The Wellington 4 Bedroom Detached House Integral Single Garage

AFFORDABLE HOMES



The Hastings

3 Bedroom Semi-Detached House Driveway Parking



The Rowan

3 Bedroom Semi-Detached and Terraced House Driveway Parking



The Hawthorn

2 Bedroom Semi-Detached and Terraced House

Driveway Parking



MAYFAIR (1,905 SQ FT)

5 bed detached with large integral garage







GROUND FLOOR

Lounge: 3675 x 5520 [12'-1" x 18'-1"] Kitchen: 3630 x 3706 [11'-11" x 12'-2"]

Dining / Family Room: 3350 x 5425 [11'-0" x 17'-10"]

Study: 2593 x 2231 [8'-6" x 7'-4"] Utility: 3326 x 1604 [10'-11" x 5'-3"]

FIRST FLOOR

Master Bedroom: 4393 x 5203 [14'-5" x 17'1"]

Bedroom 2: 3393 x 3484 [11'-2" x 11'-5"]

Bedroom 3: 2466 x 3966 [8'-1" x 12'-13"]

Bedroom 4: 2466 x 3966 [8'-1" x 12'-13"]

Bedroom 5: 3381 x 2881 [11'-1" x 9'-6"]



SALISBURY (1,803 SQ FT)

4 bed detached with integral double garage







GROUND FLOOR

Lounge: 4055 x 5106 [13'-4" x 16'-9"] Kitchen: 3530 x 3042 [11'-7" x 10'-0"]

Dining / Family room: 6842 x 3411 [22'-6" x 11'-2"] Bedroom 3:

Utility: 1668 x 3042 [5'-6" x 10'-0"]

FIRST FLOOR

Master Bedroom: 5257 x 5115 [17'-3" x 16'- 10"] Bedroom 2: 3315 x 3055 [10'-11" x 10'-0"]

Bedroom 3: 4055 x 3195 [13'-4" x 10'-6"] Bedroom 4: 4055 x 2955 [13'-4" x 9'-8"]



WINCHESTER (1,783 SQ FT)

4 bed detached with detached double garage







GROUND FLOOR

Lounge: 3830 x 5275 [12'-7" x 17'-4"]

Kitchen / Dining / Family: 9005 x 3608 [29'-7" x 11'-10"] Bedroom 2:

Study: 2705 x 2482 [8'-11" x 8'-2"] Utility: 1650 x 2972 [5'-5" x 9'-9"]

FIRST FLOOR

Master Bedroom: 5416 x 3817 [17'-9" x 12'-6"]

Bedroom 2: 3124 x 3555 [10'-3" x 11'-8"] Bedroom 3: 2705 x 4360 [8'-11" x 14'-4"] Bedroom 4: 3777 x 3555 [12'-5" x 11'-8"]



BALMORAL (1,724 SQ FT)

4 bed detached with integral single garage







GROUND FLOOR

Lounge: 3987 x 5165 [13'-1" x 16'-11"] Kitchen / Breakfast: 5993 x 3042 [19'-8" x 10'-0"]

Dining: 3267 x 3798 [10'-9" x 12'-6"]

FIRST FLOOR

Master Bedroom: 4989 x 3610 [16'-5" x 11'-10"]

Bedroom 2: 3454 x 3610 [11'-4" x 11'-10"]

Bedroom 3: 4325 x 3394 [14'-2" x 11'-2"]

Bedroom 4: 3302 x 4009 [10'-10" x 13'-2"]



TAUNTON (1,596 SQ FT)

4 bed detached with integral single garage







GROUND FLOOR

Lounge: 4055 x 5670 [13'-4" x 18'-7"]

Kitchen / Dining / Family: 8239 x 3635 [27'-1" x 11'-11"]

Utility: 1776 x 3220 [5'-10" x 10'-7"]

FIRST FLOOR

Master Bedroom: 3190 x 6092 [10'-6" x 20'- 0"]

Bedroom 2: 4055 x 3134 (13'4" x 10'3") Bedroom 3: 3978 x 3205 [13'-1" x 10'-6"] Bedroom 4: 2733 x 3751 [9'-0" x 12'-4"]



HARROGATE (1,583 SQ FT)

4 bed detached with detached single / double garage







GROUND FLOOR

Lounge: 3645 x 5282 [12'-0" x 17'-4"] Kitchen: 3977 x 3030 [13'-1" x 9'-11"] Family Room: 4803 x 3405 [15'-9" x 11'-2"] Dining: 2800 x 3556 [9'-2" x 11'-0"]

Utility: 2830 x 1601 [9'-3" x 5'-3"]

FIRST FLOOR

Master Bedroom: 3680 x 4126 [12'-1" x 13'-7"]

Bedroom 2: 2732 x 4180 [9'-0" x 13'-9"]

Bedroom 3: 2709 x 3922 [8'-11" x 12'-11"]

Bedroom 4: 3680 x 3976 [12'-1" x 13'-1"]



ARUNDEL (1,440 SQ FT)

4 bed detached with detached single / double garage







GROUND FLOOR

Lounge: 3715 x 7205 [12'-2" x 23'-8"] Kitchen / Dining: 3775 x 7205 [12'-5" x 23'-8"]

Utility: 2235 x 1668 [7'-4" x 5'-6"]

FIRST FLOOR

Master Bedroom: 3331 x 4010 [10'-11" x 13'-2"]

Bedroom 2: 3715 x 3221 [12'-2" x 10'-7"]

Bedroom 3: 3245 x 3195 [10'-8" x 10'-6"]

Bedroom 4: 3324 x 2405 [10'-11" x 7'-11"]



WARWICK (1,400 SQ FT)

4 bed detached with integral single garage







GROUND FLOOR

Lounge: 3830 x 4750 [12'-7" x 15'-7"] Kitchen / Breakfast: 6265 x 3655 [20'-7" x 12'-0"]

Dining: 3190 x 2845 [10'-6" x 9'-4"]

FIRST FLOOR

Master Bedroom: 3830 x 3489 [12'-7" x 11'- 5"]

Bedroom 2: 3727 x 2949 [12'-3" x 9'-8"]

Bedroom 3: 3183 x 2948 [10'-5" x 9'-8"]

Bedroom 4: 2740 x 3933 [9'-0" x 12'-11"]



BOSTON (1,377 SQ FT)

4 bed detached with integral single garage







GROUND FLOOR

Lounge: 3380 x 5794 [11'-1" x 19'-0"] Kitchen / Dining: 6565 x 3240 [21'-7" x 10'-8"] Utility: 1650 x 3240 [5'-5" x 10'-8"]

FIRST FLOOR

Master Bedroom: 3370 x 5292 [11'-1" x 17'- 5"]

Bedroom 2: 2514 x 4495 [8'-3" x 14'-9"]

Bedroom 3: 3616 x 3382 [11'-10" x 11'-1"]

Bedroom 4: 2330 x 3777 [7'-8" x 12'-5"]



DURHAM (1,366 SQ FT)

4 bed detached with integral single garage







GROUND FLOOR

Lounge: 3605 x 4867 [11'-10" x 16'-0"] Kitchen / Dining: 7655 x 3050 [25'-2" x 10'-0"]

FIRST FLOOR

Master Bedroom: 4101 x 4901 [13'-6" x 16'-1"]

Bedroom 2: 3439 x 3721 [11'-4" x 12'-3"]

Bedroom 3: 2839 x 4157 [9'-4" x 13'-8"]

Bedroom 4: 2491 x 3085 [8'-2" x 10'-2"]



GREENWICH (1,261 SQ FT)

4 bed detached with integral single garage







GROUND FLOOR

Lounge: 4765 x 3492 [15'-8" x 11'-6"] Kitchen / Breakfast: 2775 x 5293 [9'-1" x 17'-5"] Dining Room: 2775 x 3260 [9'-1" x 10'-8"]

FIRST FLOOR

Master Bedroom: 3664 x 3202 [12'-0" x 10'-6"]

Bedroom 2: 3873 x 3060 [12'-9" x 10'-1"]

Bedroom 3: 2805 x 3450 [9'-3" x 11'-4"]

Bedroom 4: 2477 x 2843 [8'-2" x 9'-4"]



WELLINGTON (1,238 SQ FT)

4 bed detached with integral single garage







GROUND FLOOR

Lounge: 3255 x 5305 [10'-8" x 17'-5"] Kitchen / Dining: 6415 x 2875 [21'-1" x 9'-5"] Utility: 1658 x 2875 [5'-5" x 9'-5"]

FIRST FLOOR

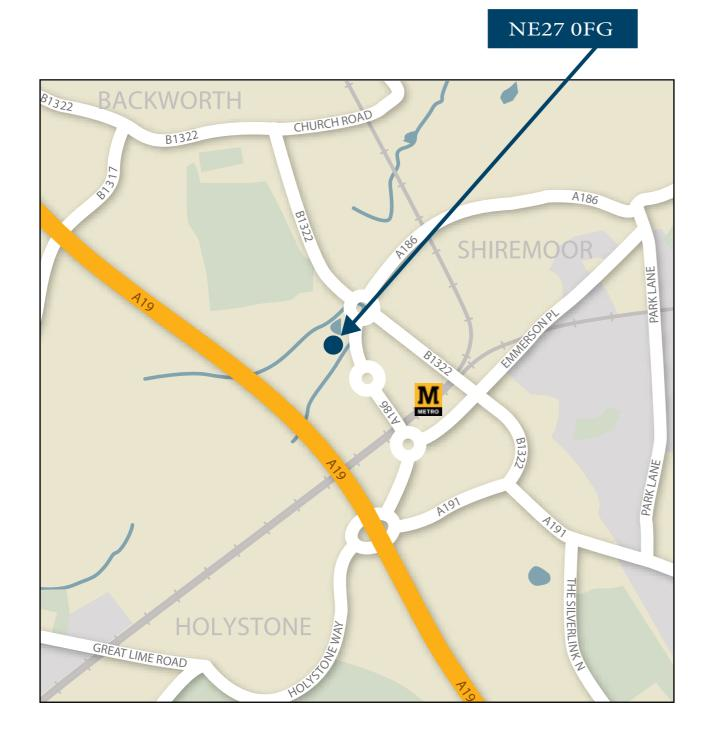
Master Bedroom: 3077 x 3945 [10'-1" x 12'- 11"]

Bedroom 2: 2830 x 3867 [9'-3" x 12'-8"]

Bedroom 3: 3077 x 3595 [10'-1" x 11'-10"]

Bedroom 4: 2607 x 3673 [8'-7" x 12'-1"]

How to find us



















Brierdene mobile: 07970 833312 Email: brierdene@storyhomes.co.uk

CONTACT STORY HOMES NORTH EAST:
Story Homes, Panther House, Asama Court
Newcastle Business Park, Newcastle upon Tyne NE4 7YL
Tel: 0191 226 7260 (during normal office hours)

Web: www.storyhomes.co.uk

Story Homes. Registration number 2275441.

Registered Office: Story House, Lords Way,
Kingmoor Business Park, Carlisle, Cumbria, CA6 4SL.

Registered in England and Wales.